



## WINDOWS & DOORS

### HIGHLIGHTS OF ARCHITECTURE



Make your dream HOME A REALITY.

# CONTENTS

WINDOWS & DOORS8uPVC & uPVC-Aluminium10KF 520 + KF 510 New10KF 410 + KF 31012KV 440 + KV 350 (integrated blind)14KS 430 Lift & Slide Door16Timber-Aluminium20HF 410 + HV 450 (integrated blind)22HS 330 Lift & Slide Door24HX 300 Panorama26Windows & Doors - Overview28Renovations30Finishes & Accessories22Perfect Combinations32Juliet Balcony34Sun & Insect Protection36Raffstore External Blinds38Blind / Shutter Colours40I-tec Innovations42Eclaz®45Window Security46Window Colours50ENTRANCE DOORS52Series.F54Series.V New60Series.D72Series.D72Series.D72Series.D72Series.D72Series.D72Series.D72Series.D72Series.D72Series.D72Series.D72Series.P64Series.D72Series.D72Series.D72Series.D72Series.D72Series.D72Series.D72Series.D72Series.D72Series.D72Entrance Door Colours <th><b>DESIGN STYLES / INSPIRATION</b></th> <th>4</th>	<b>DESIGN STYLES / INSPIRATION</b>	4
KF 520 + KF 510New10KF 410 + KF 31012KV 440 + KV 350 (integrated blind)14KS 430 Lift & Slide Door16Timber-AluminiumPerfect Olimegrated blind)HF 510NewWindows & Doors - Overview28Renovations30Finishes & AccessoriesPerfect CombinationsPerfect Combinations32Juliet Balcony34Sun & Insect Protection36Raffstore External Blinds38Blind / Shutter Colours40I-tec Innovations42Eclaz®45Window Security46Window Colours50ENTRANCE DOORS52Series.F54Series.P64Series.P64Series.P64Series.P64Series.D72Series.C78Entrance Door - Overview84Finishes & Accessories72Entrance Door Colours90Ekey Fingerprint Scanner / Keypad92SIDE ENTRANCE DOORS94WARRANTIES & CERTIFICATION96		8
HF 510New20HF 410 + HV 450 (integrated blind)22HS 330 Lift & Slide Door24HX 300 Panorama26Windows & Doors - Overview28Renovations30Finishes & Accessories30Perfect Combinations32Juliet Balcony34Sun & Insect Protection36Raffstore External Blinds38Blind / Shutter Colours40I-tec Innovations42Eclaz®45Window Security46Window Colours50ENTRANCE DOORS52Series.F54Series.P64Series.D72Series.D72Series.C78Entrance Doors – Overview84Finishes & Accessories78Entrance Door Handles86Entrance Door Colours90Ekey Fingerprint Scanner / Keypad92SIDE ENTRANCE DOORS94WARRANTIES & CERTIFICATION96	KF 520 + KF 510 <b>New</b> KF 410 + KF 310 KV 440 + KV 350 (integrated blind)	12 14
Renovations30Finishes & AccessoriesPerfect Combinations32Juliet Balcony34Sun & Insect Protection36Raffstore External Blinds38Blind / Shutter Colours40I-tec Innovations42Eclaz®45Window Security46Window Colours50ENTRANCE DOORS52Series.F54Series.D72Series.D72Series.C78Entrance Doors - Overview84Finishes & Accessories90Ekey Fingerprint Scanner / Keypad92SIDE ENTRANCE DOORS94WARRANTIES & CERTIFICATION96	HF 510 <b>New</b> HF 410 + HV 450 (integrated blind) HS 330 Lift & Slide Door	22 24
Finishes & AccessoriesPerfect Combinations32Juliet Balcony34Sun & Insect Protection36Raffstore External Blinds38Blind / Shutter Colours40I-tec Innovations42Eclaz®45Window Security46Window Colours50ENTRANCE DOORS52Series.F54Series.P64Series.D72Series.C78Entrance Doors - Overview84Finishes & Accessories86Entrance Door Handles86Entrance Door Colours90Ekey Fingerprint Scanner / Keypad92SIDE ENTRANCE DOORS94WARRANTIES & CERTIFICATION96	Windows & Doors - Overview	28
Perfect Combinations32Juliet Balcony34Sun & Insect Protection36Raffstore External Blinds38Blind / Shutter Colours40I-tec Innovations42Eclaz®45Window Security46Window Colours50ENTRANCE DOORS52Series.F54Series.P64Series.D72Series.G78Entrance Doors - Overview84Finishes & Accessories66Entrance Door Handles90Ekey Fingerprint Scanner / Keypad92SIDE ENTRANCE DOORS94WARRANTIES & CERTIFICATION96	Renovations	30
Series.F54Series.V60Series.P64Series.D72Series.G78Entrance Doors - Overview84Finishes & Accessories86Entrance Door Handles86Entrance Door Colours90Ekey Fingerprint Scanner / Keypad92SIDE ENTRANCE DOORS94WARRANTIES & CERTIFICATION96	Perfect Combinations Juliet Balcony Sun & Insect Protection Raffstore External Blinds Blind / Shutter Colours I-tec Innovations Eclaz <sup>®</sup> Window Security Window Handles	34 36 38 40 42 45 46 48
Series.VNewr60Series.P64Series.D72Series.G78Entrance Doors - Overview84Finishes & Accessories86Entrance Door Handles86Entrance Door Colours90Ekey Fingerprint Scanner / Keypad92SIDE ENTRANCE DOORS94WARRANTIES & CERTIFICATION96	ENTRANCE DOORS	52
Finishes & Accessories86Entrance Door Handles90Entrance Door Colours90Ekey Fingerprint Scanner / Keypad92SIDE ENTRANCE DOORS94WARRANTIES & CERTIFICATION96	Series.V <b>New</b> Series.P Series.D	60 64 72
Entrance Door Handles86Entrance Door Colours90Ekey Fingerprint Scanner / Keypad92SIDE ENTRANCE DOORS94WARRANTIES & CERTIFICATION96	Entrance Doors – Overview	84
WARRANTIES & CERTIFICATION 96	Entrance Door Handles Entrance Door Colours	90
	SIDE ENTRANCE DOORS	94
ABOUT US 98	WARRANTIES & CERTIFICATION	96
	ABOUT US	98



uk.internorm.com

#### 3




# DESIGN STYLES


### ARCHITECTURAL HIGHLIGHTS

#### Windows and doors for your dream home

Architecture is as diverse as the people that live within it. The right windows and doors will add significant character to your home.

Internorm windows and doors allow you to create your individual living space by offering bespoke solutions tailored to your unique requirements. To find the ideal glazing for your project, you can choose from a wide range of colours, materials and accessories, Internorm products also come in four distinct design styles to enhance any architectural design: studio, home pure, home soft and ambiente.





### studio

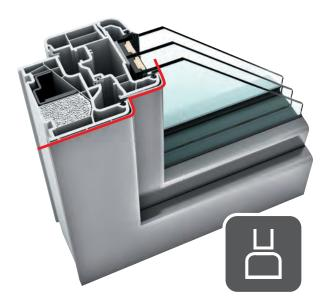
The studio design style is characterised by clean lines and a minimalist design. The windows become a design feature in their own right, whilst enhancing exceptional architecture.

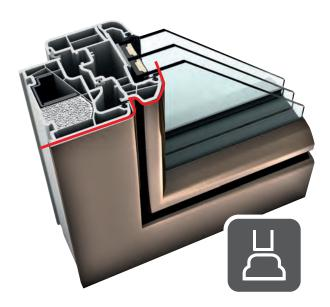
### home pure

The modern home pure window with its square edge design perfectly blends into the unique architecture of contemporary buildings.









## home soft

The elegant round edge design of a home soft window creates a timeless look that can be integrated effortlessly into any design and architecture.

### ambiente

An ambiente window offers the perfect blend of traditional design and classic detailing. The round profiled edges add a special charm to any façade.





## **UPVC & UPVC-ALUMINIUM**

### CONTEMPORARY. CLEAN. VERSATILE.





### UPVC & UPVC-ALUMINIUM WINDOW





#### KF 520

Ideal for modern architecture, this innovative window system looks like fixed glazing from the outside but functions like a normal window. The revolutionary I-tec Secure can achieve the highest RC3 security rating, making it one of the most secure windows on the market.



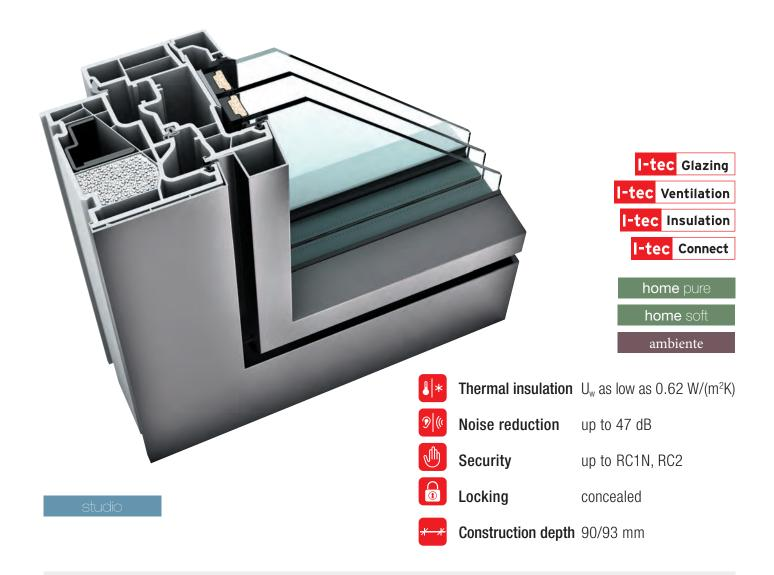






The particularly slim and modern frame of the KF 510 results in an even larger area of glazing to allow maximum light transmission and improved living. The fully integrated I-tec Secure system provides enhanced security thanks to the patented flap mechanism, which presses into all four sides of the frame when locking, making it virtually impossible to lever the window. The concealed hardware also makes it easy to clean, and combined with I-tec Insulation and I-tec Glazing, the new KF 510 offers the ideal window solution.

UPVC & UPVC-ALUMINIUM WINDOW





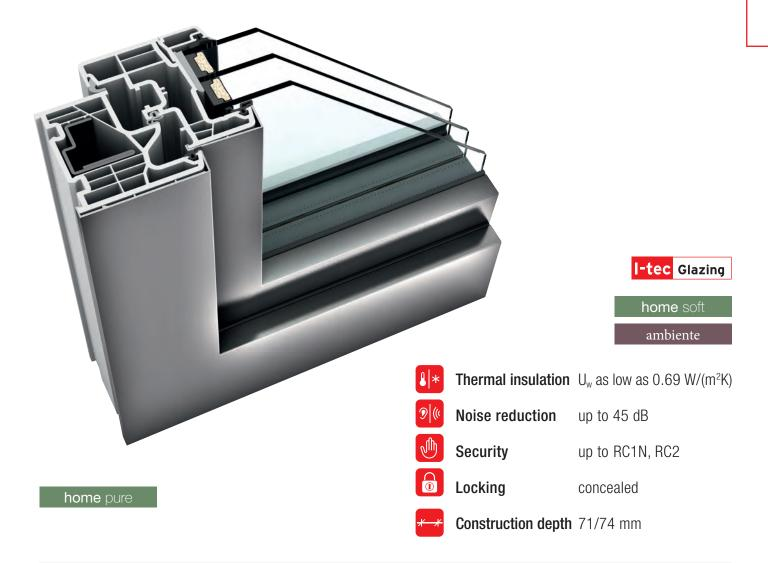




#### KF 410

The popular KF 410 is available in all four design styles and is therefore suitable for all types of architecture. I-tec Insulation, which includes insulating granulate that evenly fills the hollow chambers, provides considerable improvement in thermal performance. Also available with I-tec Ventilation to achieve ideal room temperature and living conditions.

UPVC & UPVC-ALUMINIUM WINDOW



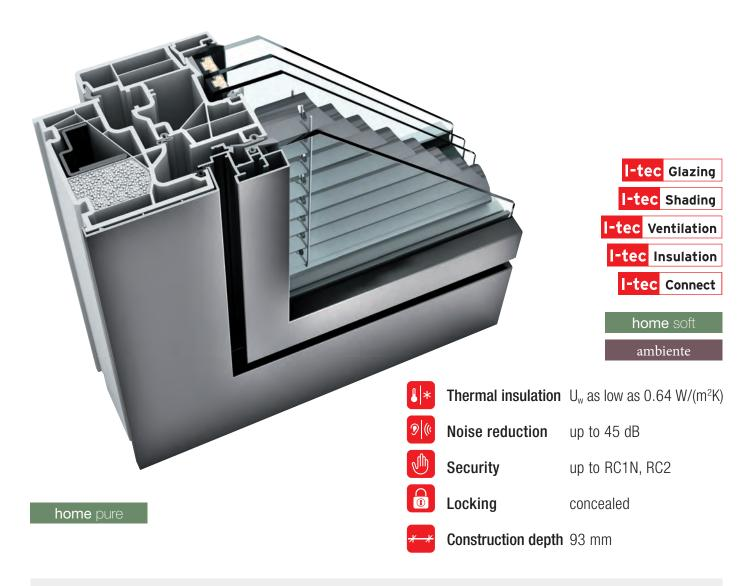


#### KF 310

This sleek window features our proven Internorm technology and provides exceptional thermal insulation and noise reduction performance. The KF 310 is also available as a balcony or patio door with an integrated Juliet balcony. Choose from a wide selection of aluminium colours, glazing and handle options.

## KV 440

### UPVC-ALUMINIUM WINDOW WITH INTEGRATED BLIND







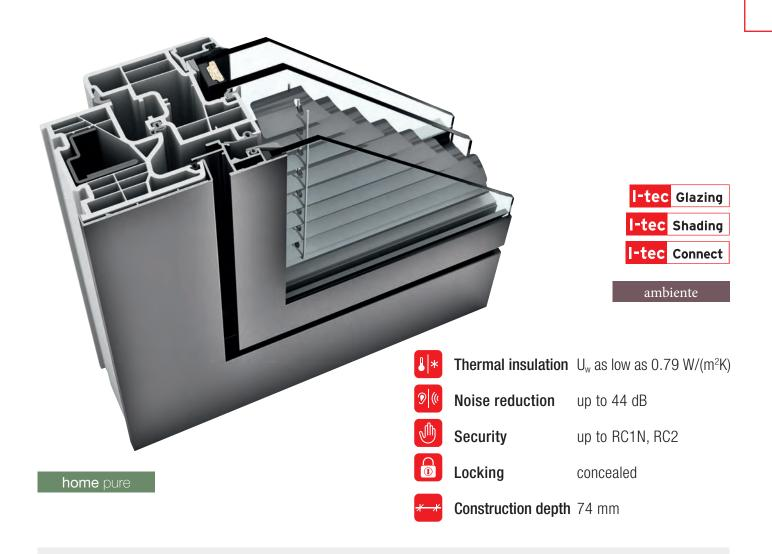


#### KV 440

With the KV 440, the blind is fully integrated between accessible glass panes and is therefore protected from wind, rain and dirt, whilst still offering outstanding thermal performance with I-tec Insulation. Available with Venetian, Roman and Duette blinds in a selection of colours, the KV 440 offers privacy and sun protection, even for renovations or facades where roller shutters are not possible. The I-tec Shading option offers operation of the blinds via a photovoltaic module using solar energy, therefore not requiring an external power source.


## KV 350

### UPVC-ALUMINIUM WINDOW WITH INTEGRATED BLIND







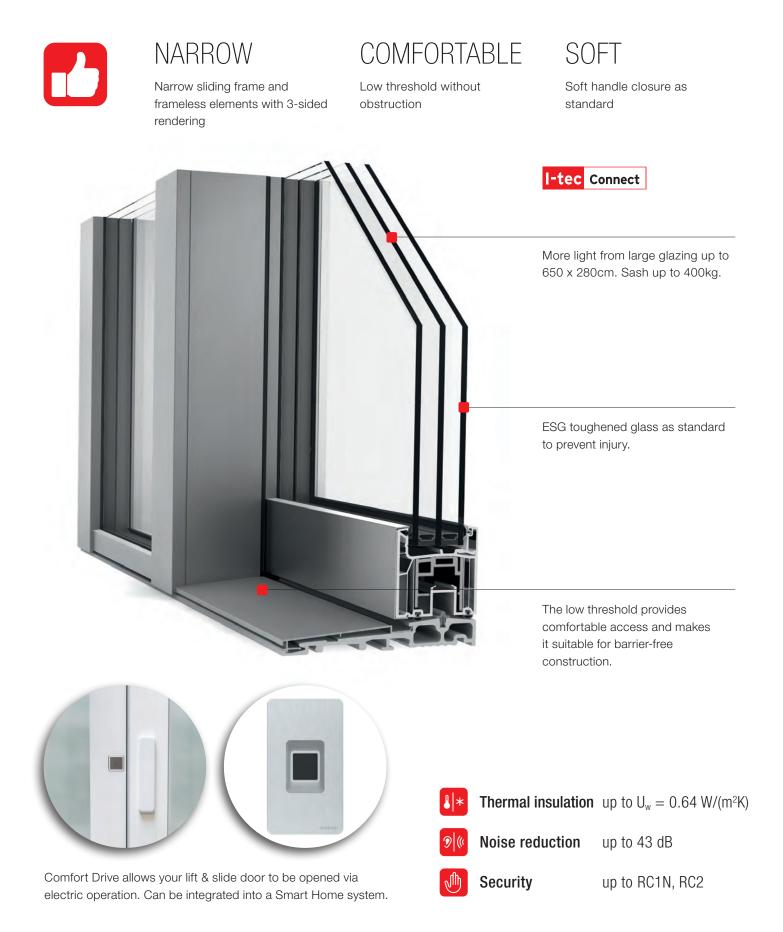


#### KV 350

This stylish and slim window, with a construction depth of only 74mm, benefits from integrated, accessible blinds between glass panes. Providing sun protection and privacy, and available with different blind options, the KV 350 can be perfectly matched with the KF 310 uPVC-Aluminum window. The 6-chamber frame profile, combined with the I-tec Glazing, offers improved thermal performance, noise reduction, as well as protection from damp entering the cavities.

## KS 430

### UPVC & UPVC-ALUMINIUM LIFT & SLIDE DOOR







## TIMBER-ALUMINIUM STYLISH. MODERN. SUSTAINABLE.

## **HF 510** TIMBER-ALUMINIUM WINDOW






<b>↓</b>  *	Thermal insulation	$U_{\rm w}$ as low as 0.65 W/(m²K)
<b>9</b>  «	Noise reduction	up to 43 dB
	Security	up to RC1N, RC2
	Locking	concealed
* *	Construction depth	85 mm



HF 510 - NEW

Rendering or over-cladding will achieve slim sightlines.



home pure




Internal View

I-tec Core

I-tec Glazing

## HF 410

TIMBER-ALUMINIUM WINDOW






#### HF 410

The unique I-tec Core technology of thin, laminated timber layers, makes the HF 410 exceptionally stable and robust, allowing the manufacture of even larger window sizes. The combination of timber, insulating foam and aluminium cladding provides superior thermal performance. Sustainably sourced timber options and a wide choice of colours offers unlimited interior design possibilities.



### TIMBER-ALUMINIUM WINDOW WITH INTEGRATED BLIND









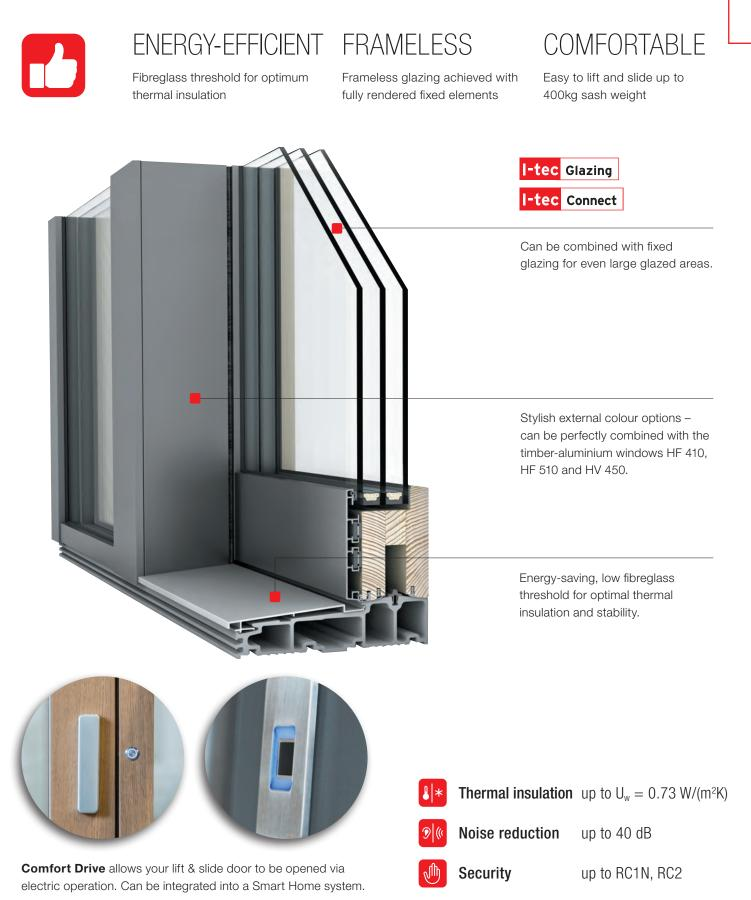
#### HV 450

The thermally efficient HV 450, with blinds integrated between accessible glass panes, offers quadruple protection: sun, privacy, thermal and noise. With a choice of styles and colours, the integrated blinds are protected from wind, rain and dirt. The I-tec Shading solution offers operation of the blinds via a photovoltaic module using solar energy, therefore not requiring an external power source. Also available as hard wired or manual operation. Internorm shading options can be integrated into a Smart Home system.



## HS 330

### TIMBER-ALUMINIUM LIFT & SLIDE DOOR



HS 330 LIFT & SLIDE DOOR



OPEN Glass joint virtually invisib	BRIGHT Large glazing up to 10.5m <sup>2</sup>	FRAMELESS Frame almost entirely disappears into the facade.
	=	up to $U_w = 0.74 \text{ W/(m^2K)}$
		up to 47 dB
		Create visual features with Integrated windows
		Triple safety glass for optimal thermal insulation
		Strong, glued multi-layered frame construction





HX 300 - PANORAMA

Partner: Thames Vallley Windows

Why not add a glass-to-glass corner for uninterupted views?

uPVC		
EW		
510 KF 4	10 KF 310	KF 520
$= 0.71$ $U_w = 0.$	.71 U <sub>w</sub> = 0.76	$U_{w} = 0.70$
= 0.63 U <sub>w</sub> = 0.	.62 U <sub>w</sub> = 0.69	U <sub>w</sub> = 0.63
- 46 34 - 4	47 33 – 45	33 – 46
2, RC3 RC1N, F	RC2 RC1N, RC2	RC2, RC3
tegrated concea	led concealed	fully integrated
90 90	71	93
95 113	107	85
100 133	119	96
147 187	170	148
х х	×	×
× ×	×	×
× ×	×	×
х х	×	
X X	×	
X X	X	
х х	×	×
X	×	
3 3	3	3
t grey light gr	rey light grey	light grey/black
home s	soft home soft	
ambier	nte ambiente	
		studio
ne pure home p		
		10
	home	home softhome softambienteambiente

#### uPVC-ALUMINIUM **TIMBER-ALUMINIUM** NEW NEW **KF** 510 **KF 410 KF 310 KV 440 KV 350** HF 510 **HF 410 HV 450** $U_{w} = 0.72$ $U_{w} = 0.71$ $U_{w} = 0.76$ $U_{w} = 1.1$ $U_{w} = 0.72$ $U_{w} = 0.71$ $U_{w} = 0.97$ $U_{w} = 0.78$ $U_{w} = 0.65$ $U_{w} = 0.64$ $U_{w} = 0.62$ $U_{w} = 0.69$ $U_{w} = 0.64$ $U_{w} = 0.79$ $U_{w} = 0.65$ $U_{\rm w} = 0.62$ 34 - 46 34 – 47 33 – 45 39 - 45 35 – 44 33 - 45 38 - 44 41 - 46 RC2, RC3 RC1N, RC2 fully integrated concealed concealed concealed concealed concealed concealed concealed 93 74 93 74 85 85 93 85 95 113 107 118 112 99 108 108 100 133 119 144 130 106 124 124 147 187 170 198 181 156 173 173 Х Х Х Х X Х Х Х Х Х Х Х Х Х Х Х Х Х Х Х Х Х Х Х Х Х X Х Х Х Х X Х X Х Х Х Х Х Х X X X X Х Х Х З З 3 З 3 З З З light grey/ light grey/ light grey/ light grey/ light grey/ black black black black black black black black home soft home soft home soft home soft home soft ambiente ambiente ambiente ambiente ambiente ambiente home pure home pure home pure home pure home pure home pure home pur nome pui home soft home sof home sof home soft home s ambiente ambiente ambiente ambiente ambiente ambiente 11 12 13 14 15 20 22 23



Watch video of case study



This period property is a fantastic example of Internorm windows and doors being integrated into more traditional architecture. The original section of this stunning property in Hertfordshire was built in 1904 and extended over time. The previous golden oak uPVC double-glazed windows were replaced by Internorm triple-glazed Timber-Aluminium windows and French doors. The old uPVC bi-fold doors at the rear stopped functioning fully and the vertical bars took a lot of the light away from the kitchen area and the old bi-fold doors were replaced by our large lift & slide doors, which instantly brightened the interior and made a huge difference to the home.

With its integrated Georgian bars, the Internorm composite windows look like the originals from over 100 years ago but with the benefits of superior technical performance you get from Internorm products. As this property is situated near a busy road, the triple glazing made an enormous difference to the noise reduction and together with the I-tec Glazing dramatically improved the security of the property. The homeowner was delighted:

"Having recently had our windows and bifold doors replaced throughout our property with Internorm triple glazed units, any doubts about the value for money have gone entirely, now that I've experienced the product installed. Aesthetically the windows have transformed our property, but there are so many other benefits. I put a premium on security, and these are second to none. We enjoy more light into rooms with large expanses of glass and less obtrusive frames than we had before and the improvement in sound insulation – from relatively new double glazed uPVC units previously – is well beyond anything I expected."

Products installed: Timber-Aluminium HF 410 windows + French doors, HS 330 Lift & Slide Doors with Georgian bars.

Colours: Interior timber factory painted in Traffic White RAL9016. Exterior aluminium cladding in Jet Black RAL9005.

Speak to your local Internorm partner to see how your home can be transformed.



## **PERFECT COMBINATIONS**

### TRUE TO STYLE. INDEPENDENT OF MATERIALS. MATCHING.

Individual architecture increases the demand on window design, energy efficiency and comfort. With Internorm, functionality and design are not a contradiction. It is possible to perfectly mix and match uPVC-aluminium and timber-aluminium in one project.

#### Same design on the outside - choose between uPVC and timber on the inside

If you prefer a uPVC-aluminium window in the bathroom due to high humidity, but prefer the feel and look of a timber-aluminium window in the living room – no problem. The design style and exterior finish of your windows will look and remain the same. The difference is on the inside where you can choose between classic uPVC or natural timber.

#### Consistent architectural style throughout

No matter what design style you choose for your home - avant-garde, contemporary, traditional or timeless – Internorm offers you the perfect solution for combining materials and products to suit your particular need.

#### Combine with lift & slide doors

To ensure that you don't miss out on large scale glazing and more light in your home, you can even choose your lift & slide doors in uPVC-aluminium and timber-aluminium to match your windows to achieve a uniform look.



### OUTSIDE – THE SAME



#### Aluminium

The aluminium cladding on the outside matches the design style of your house.

### INSIDE - YOUR CHOICE



#### uPVC

uPVC is longlasting, maintenance free and perfect for rooms with high humidity, e.g. bathrooms.



#### Timber

Timber has a natural, warm feel and is ideal for living spaces and bedrooms.




### **JULIET BALCONY**

### EVEN SMALLER ROOMS FEEL MORE SPACIOUS.

Balconies and terraces are no longer as popular as they once were and often not an option in city centres for structural reasons. However, large glass areas are integral to modern architecture.

Juliet balconies are the perfect solution for letting more light into a room, providing uninterrupted views, and creating beautiful design features. Made with laminated safety glass and stainless steel trim, Internorm's Juliet balconies are uniquely integrated into the door frame and factory fitted.

Please ensure that minimum heights comply with Building Regulations to prevent falling.



#### Juliet balcony options



Option with laminated safety glass balustrade, including stainless steel trim



Option with round stainless steel rail



Option with square stainless steel rail



## SUN AND INSECT PROTECTION

### MIX & MATCH. INTEGRATED. MANY VARIATIONS.

Sun and insect protection can be combined with the window systems to provide added functionality and to enhance the facade of your house. They can also be integrated into your Smart Home system and conveniently controlled from your smartphone or tablet.

**Integrated blinds:** Sun and privacy protection integrated between glass panes. Choose from Roman, Venetian or black-out Duette blinds, also available with solar powered I-tec shading.

Internal blinds: Mounted on the window sash, it can be colour matched to the internal window frame.

**Raffstores:** Optimum control of light and solar gain with adjustable slats. Optional RETROLux louvres. Can be combined with fly screen. Ideal for lift & slide doors.

**Internal Venetian blinds:** Optimum control and guidance of light and warmth through adjustable slats. Can be combined with insect protection.

External roller/mini-roller shutters: Delivered separately or fitted to window. Can be combined with fly screen.

Fly screens: Available with friction-fit, turn or sliding frames, or pull-down roller mechanism. Can be combined with sun protection options.

Pleated fly screen: Space-saving and perfect retrofit solution, suitable for lift & slide doors.

Window shutters: Made from aluminium, available in many designs. Can be combined with fly screen.





Raffstores



Integrated blind



Internal blind



External roller shutter





Pull-down fly screen



Turn or fixed frame



Sliding frame



Mini exposed roller shutter



Pleated fly screen



# **RAFFSTORE EXTERNAL BLINDS**

# AVOID OVERHEATING. REDUCE COSTS.

Did you know that smart controlled raffstores can reduce room temperature in summer by up to 10°C compared to unshaded rooms?

Particularly on south-facing rooms it is important to include shading to large areas of glazing to avoid overheating during the summer months. Modern raffstore systems can be integrated into Smart Home systems and help to control solar radiation and light transmission, therefore contributing to passive cooling in summer and solar heating in winter.

### Up to 50% less cooling energy

Did you know that cooling a room by 1°C with air conditioning uses three times more energy than increasing heating by 1°C.

#### Up to 30% less energy consumption

Smart controlled raffstores considerably reduce energy consumption by passive cooling and solar heating.

#### Reduce electricity costs by up to 80% by not using artificial lighting

Raffstore allow you to control the amount of sun entering your home and the specially designed slats effectively direct daylight into the interior.

### Up to 8.5 tonnes of CO<sub>2</sub> saved

One raffstore can save about 8.5 tonnes of  $CO_2$  in its lifetime. The manufacture, use and disposal of a raffstore only creates around 150kg of  $CO_2$ .





# RAFFSTORE



DB 703

RAL 7016 Anthracite grey



aluminium-brown



beige

aluminium-natural



ROLLER SHUTTERS

Grey aluminium

white



aluminium-wood dark



grey



aluminium-anthracite grey



aluminium-moos green


# INTEGRATED & INTERNAL BLINDS (VENETIAN)



## DUETTE®



## **ROMAN BLINDS**



E001 white

E800 yellow

E802 orange

E816 grey

# I-TEC INNOVATIONS

# NEW STANDARDS FROM INTERNORM.

Under the heading **I-tec**, Internorm has been developing a series of revolutionary, innovative technologies to meet the increasing demands on design, technology, quality and comfort.

- · I-tec Secure
- I-tec Glazing
   I-tec Insulation
- · I-tec Core

I-tec Shading

· I-tec Connect

Discover Internorm's innovative technologies and find out why I-tec is so unique.

# I-tec Secure

FEEL SAFE

# UNRIVALLED, FULLY INTEGRATED LOCKING UP TO RC3

## ADVANTAGES

- Enhanced security up to RC3 available, achievable with integrated flaps
- · Levering of window is practically impossible
- · Clean look as locking hardware is concealed
- · Easy to clean window frame
- · Modern glass architecture with slim sightlines

Feeling safe and secure in your home is paramount. The unrivalled I-tec Secure locking system ensures that your windows provide reliable protection. The customary locking pegs are replaced by flaps that securely lock the window sash to the frame, making levering of the window practically impossible. The concealed hardware makes cleaning the windows easier.

I-tec Secure is integrated into the new KF 510 and KF 520 uPVC and uPVC-Aluminium systems. It can reach security class RC2N with an optional lockable handle and is available up to security class RC3 on request.



## Discover more about I-tec Secure uk.internorm.com/i-tec-innovations/i-tec-secure/







# STRENGTH AND STABILITY

## WIDE SELECTION OF TIMBER OPTIONS

## ADVANTAGES

- $\cdot\;$  Highly stable core in window frame and sash
- $\cdot\,$  Slim sightlines for more light
- Match timber types and colours to your interior large choice of colours and timbers
- · Attractive price-performance ratio
- $\cdot \,$  Option to match windows and lift & slide doors.

With I-tec Core, Internorm windows are able to achieve high stability and strength. The thin laminated layers of timber

are exceptionally resistant, durable and strong, enabling the manufacture of large windows and lift & slide doors. This high-tech material is sustainable, and due to its strength, suitable for large dimensions. The wide choice of timber, such as spruce, larch, oak, ash and walnut, used on the inside of our windows and lift & slide doors, can be matched to your individual interior decoration, furniture, flooring and doors.







Discover more about I-tec Core uk.internorm.com/ i-tec-innovations/i-tec-core/







Discover more about the I-tec Shading. uk.internorm.com/ i-tec-innovations/i-tec-shading/

# I-tec Shading

# SOLAR POWERED

# SELF-SUFFICIENT SUN PROTECTION

## **ADVANTAGES**

- · No electricity needed due to the photovoltaic module
- · Use of energy gain in winter reduction of heating costs
- Automatic functions such as day/night recognition and measuring of solar irradiation
- $\cdot\,$  Manual control available directly at the window frame
- · Convenient control also available via Smart Home solutions
- $\cdot \;$  Photovoltaic module and sun protection integrated between glass panes

The clever I-tec Shading is the perfect solution for adding sun protection and privacy and to stop overheating. The energy required to operate the integrated blind is generated by a photovoltaic module or solar panel. No hard wiring is necessary as the unit is totally self contained within the window. Available as Venetian, Roman or Duette option, the blind can be operated via a remote control or integrated into a Smart Home system. Available with KV and HV window systems.

# I-tec Glazing I-tec Insulation

# CONTINUOUSLY **EFFICIENT**

## SAFETY ALL AROUND

## **ADVANTAGES**

## **I-TEC GLAZING**

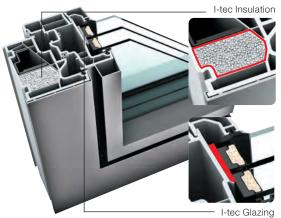
## **I-TEC INSULATION**

- Maximum burglary protection
- Increased stability
- Increased thermal insulation
- Improved noise reduction
- · Granulate instead of foam
- · Improved thermal insulation
- · Hollow chambers filled on all sides

To ensure maximum security, Internorm windows are fitted with I-tec Glazing as standard. This technology means that glass panes are glued to the sash all the way round. This considerably improves stability, thermal insulation, noise reduction and burglary protection.

I-tec Insulation is standard for three Internorm window systems: KF 410, KF 510 and KV 440. A granulate is pushed into the hollow chambers under pressure and therefore completely fills them all the way round. I-tec Insulation provides considerable improvement in thermal insulation.















Discover more about I-tec Connect. uk.internorm.com/ i-tec-innovations/i-tec-connect/

# I-tec Connect

# SMART HOME READY

# CONTROL AT YOUR FINGERTIPS

## **ADVANTAGES**

- · Intelligent control around the window
- · Mobile operation of I-tec Ventilation, I-tec Shading, and fanlights
- · Opening monitoring of your windows
- · Direct integration into central SmartHome solutions

Whether you are at home or on the road, intelligent automation allows you to control heating, lighting, audio, security, shading, and much more.

I-tec Connect offers a range of intelligent window products that can be integrated into a Smart Home system. Window opening monitoring, I-tec Ventilation, I-tec Shading, blinds or fanlights can be operated via an app on your smartphone or tablet. A simple finger tap will open or close blinds, adjust the light control or regulate the airflow of the ventilation. Even the electric Comfort Drive on a lift & slide door can be connected to your home network via your Wifi hub.



# ECLAZ® THE PREMIUM GLASS COATING

## NOW IN EVERY INTERNORM WINDOW

Unlike artificial light, sunlight does not just create a brighter environment, the colour spectrum also has positive and uplifting biological and psychological effects that can impact your health and wellbeing of humans.

## Improve natural daylight transmission with ECLAZ® premium glass coating

To allow even more natural light to flood your home, Internorm offers the premium ECLAZ<sup>®</sup> glass coating as standard across its whole product range.

# COMPARED TO CONVENTIONAL GLASS, ECLAZ® OFFERS:



## More light & transparency

- The special coating allows more daylight to enter the interior, therefore making it brighter and friendlier.
- Enjoy a clearer view of the outside. The external reflection or mirror effect is also low and the glass is colour-neutral from the outside.



## Improved health & productivity

- ECLAZ<sup>®</sup> helps to regulate your inner balance. Blue light from the sun helps to regulate your natural sleep and wake cycle, elevate moods and increase the feeling of well being.
- $\cdot$   $\,$  It also helps to boost alertness, improve productivity and learning.



## Increased happiness & well-being

- Daylight has a balanced light spectrum and regulates the serotonin balance, which is responsible for well-being and life energy. Halogen bulbs, fluorescent tubes and LEDs lack these important light frequencies. ECLAZ<sup>®</sup> floods the house with daylight.
- 77% more light transmission of triple glazing with ECLAZ<sup>®</sup> helps to boost health and well-being, especially in the darker autumn and winter months.



## Better energy efficiency & higher cost savings

- Less heat loss: ECLAZ<sup>®</sup> provides excellent thermal insulation, therefore reducing heating costs.
- · Greater energy savings: 60% improvement in solar gain with triple glazing resulting in lower heating costs and higher energy efficiency.



## Get more as standard

- ECLAZ<sup>®</sup> is fitted as standard in every Internorm window.
- No additional costs. You enjoy the benefits of this premium glass coating without having to pay more.



# FEEL SAFE AND SECURE

## RELIABLE. EFFECTIVE. PATENTED.

To feel safe and secure in your own home, burglary protection as well as maximum security for children are fundamental requirements. Quality windows largely contribute to this feeling of safety and with the proven technologies from Internorm, you can protect your family and make it difficult for intruders to enter your home.

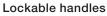












to lever the window.

Security handle

Security locking elements

I-tec Secure (KF 510 and KF 520)

All Internorm window systems are equipped with standard security hardware. Solid, yet discreet silver designer locking elements, together with octagonal mushroom cams in the frame, provide secure locking (except KF 510 and KF 520).

Internorm's revolutionary locking technology guarantees maximum protection. When locking the window, flaps open and press into the frame on all sides, making it virtually impossible

Lockable handles offer optimal security for use by children as well as burglary protection. The window is locked with a key and cannot be opened from the inside or outside.

The new Secustik<sup>®</sup> window handle contain a jamming-device which provides integrated security. This makes it more difficult to move the window fitting unlawfully from outside. (standard on KF 510 and KF 520 uPVC and uPVC-aluminium windows).









## Concealed hardware Concealed hardware prever

Concealed hardware prevents windows from being levered out of their hinges, with the added benefit of making windows look neat and easy to clean.

### I-tec Glazing

Thanks to Internorm's patented glazing technology, the glass pane cannot be pushed out. The glass is glued into the frame all the way round, making it more secure and stable. Most Internorm window systems include this I-tec innovation as standard.

#### Electronic opening detector

Discreet and reliable, these hard wired or wireless locking sensors report whether windows or French doors are open, tilted or locked.

#### Laminated glass

Unlike standard glass, laminated glass does not shatter when broken. A tough interlayer bonded between two glass panes ensures that the glass stays in the frame and does not cause injury.

## 47



# WINDOW HANDLES

# OUR ENTIRE RANGE AT A GLANCE

The Internorm window handles fit comfortably into your hand and are available as round, square or flat option. We recommend matching the window handles to your existing interior doors and furniture.

NOTE: Not all handle options are available for each window system. Your Internorm distribution partner will be happy to advise you on the possible combinations.



Lift & slide door handle G80 III. in black matt Item no. 36133

available in the colours





available in the colours






Lift & slide door handle Softline III. in aluminium natural Item no. 32447

available in the colours



WINDOW HANDLES



available in the colours







available in the colours 

Item no. 34594



available in the colours

**Designer handle Atlanta** 

available in the colours

49

# COLOURS

# INTERNAL WINDOW OPTIONS

uPVC	DECOR FOILS	KF 520	KF 510	KF 310	KV 350	KF 410 studio	KF 410 home p.	KF 410 home s.	KF 410 ambiente	KV 440 home p.	KV 440 home s.	KV 440 ambiente	KS 430
	Golden Oak			X	X			X	×		X	×	X
uPVC White	Brilliant White			X	X	x	X	X	X	×	x	X	x
	Cream White			×	×			X	X		X	X	×
	Dark Grey	×	X	X	X	×	×			×			×

## Timber

standard colour <b>SPRUCE,</b> varnished	HF 410/510	HV 450	HS 330
FI500	x	×	X
FI501	x	×	X
FI502	x	×	×
FI503	x	×	X
FI505	x	×	x
F1506			×
FI507			×

standard colour <b>SPRUCE,</b> varnished	HF 410/510	HV 450	HS 330
FI508			x
FI509			×
FI510	×	X	×
standard colour <b>SPRUCE</b> , opaque	HF 410/510	HV 450	HS 330
FI916	x	×	×
Standard colour LARCH, varnished	HF 410/510	HV 450	HS 330
LA600	×	X	X
LA604 oiled	×	X	X



# EXTERNAL WINDOW OPTIONS

## uPVC



Please note that not every colour is available for every window.

Due to printing and manufacturing technology colour deviations between illustrations and original products may occur.

Your Internorm partner will be happy to show you original colour samples.

## Aluminium cladding

STANDARD COLOURS\*

M916	HM113	HM735	HM906	HM704	HM907	HM712	HM739	HM803	
						NEW	NEW		
HM605	HM817	HM605	HM716	HM722	HM819	HM721	RAL9005	RAL7032	
					NEW				

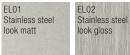
### hirest-COLOURS\*\*\*

HF916	HF113	HFM11	HFM12	HFM14
HF735	HFM01	HF704	HFM02	HF739
HF712	HFM03	HFM04	HFM05	HF716
HF819	HF817	HFM21	HFM22	

### HDS COLOURS\*\*



#### STAINLESS STEEL COLOURS



- \* Highly weather-resistant, except M916 (facade quality). \*\* Intensive colour, variation possible.
- \*\*\* For surface options HM (highly weather-resistant standard colour), HF (highly weather-resistant fine structure), HFM (highly weather-resistant fine structure metallic), a special highly weather-resistant powder coating is used.

Please note

## SPECIAL COLOURS

The Internorm RAL colour range (facade quality) offers even more options. These colours are available for external aluminium cladding and internal timber.



# ENTRANCE DOORS

## BESPOKE AND INDIVDUAL

#### Make a statement with a stylish entrance

Each Internorm entrance door is created to your individual requirements. Choose from different designs, colours, finishes, handles and glass options. You can even add a fingerprint scanner and link your entrance door to your Smart Home system - the choice is yours.

To make it even easier for you to decide on the perfect door for your home, use our great **Door Designer** tool on our website - simply scan the QR code below and get creative! You can upload an image of the front of your house and design your Internorm entrance door to suit any architectural style.

Your local Internorm partner will also be happy to assist.

Discover more about Door Designer. uk.internorm.com/ internorm-door-designer/



# SERIES.**F**

# FLUSH & LINEAR

Solid flush doors keep your home private. Create your own minimalist entrance door with discreet groove milling and trims. A choice of straight or recessed handles will add to the overall design to create an impressive and modern entrance area.





## FG

----

Colour: HFM14 Handle: EGS01 Order no: F0003

AT 540 AT 530 AT 520 AT 500 HT 410 HT 400



## FJ

Colour: Frame RAL 9005 Sash: SD05 Art-Corten Handle: KGS04 Decor: Alu trim Order no: F004

Real wood in antique finish - each door is unique.



## FO

Colour: HFM05 Handle: RGS01 Decorative strip: Alunox 20mm Order no: F0005

AT 540 AT 530 AT 520 AT 500 HT 410 HT 400



## FD

Colour: Frame HM716 Sash: SD10, HM716 Handle: RGS05 Special glass: Dark Grey Order no: F0002



## FP


Colour: Frame HM704, Sash HM704, M916 Handle: KGS03 Order no: F0006





Colour: Frame HM716 Sash: HM712 Handle: SG13 Order no: F0010







## FT

Colour: Frame RAL9005 Sash: SD09 Art-Carrara Handle: SG17 black Decor: Alu trim Order no: F0009






## FS

Colour: HFM04 Handle: GSI40 Decor: Alu trim Order no: F0008





## FR

Colour: Frame RAL9005 Sash: SD08 Art-Basalt Handle: GKV03 black Decor: Alu trim Order no: F0007

AT 540 AT 530 AT 520 AT 500 HT 400 HT 410

## TRENDSETTER

Doors in the ,Art' category are not only eye catching, they are all unique. Each door has its own individual surface and in combination with metal trim or side lights they become a style focus.



## FA

Colour: Frame RAL9005 Sash: SD07 Art-Stone Handle: KGS04 Order no: F0001

# SERIES.V


## MODERN & VISIONARY



Stunning new designs and exceptional quality meet even the most demanding ideals of modern living. Our new designer doors combine elegance and individuality and surprise with stylish detailing.



Cleverly positioned glass sections create an elegant look.



## VK

Colour: Frame HM819 Sash: HM819, RAL9005 Handle: GPRV black Order no: V0005





## VN

Colour: Frame HM712 Sash: HM712, RAL9005 Glass: Satinato white Order no: V0002





Colour: Frame RAL9005 Sash: SD10 Antique wood Handle: GKVV black Order no: V0003





## VD

Colour: RAL9005 Handle: GSHG black Order no: V0001





## VP

Colour: Frame RAL9005 Sash: SD03 Art-Concrete, RAL9005 Handle: GSIV black Order no: V0004

AT 540 AT 530

# SERIES.**P**

# BALANCED & STRUCTURED

This extensive range of doors impresses with its simplicity and symmetry. Whether you opt for a full length slim glass window or prefer perfectly aligned smaller windows in the centre or the side, the choice is yours.

To create an even more individual entrance door, you have the option to add milled grooves or decorative trims.



#### WOW EFFECT

Tactile ceramic surfaces create cutting edge entrance doors. They become a focal point within any architectural style.



## PG

Colour: Frame HM721 Sash: SD06 Art-Steel Handle: RGS02 Glass: Satinato white Order no: P0004

AT 540 AT 530 AT 520 AT 510 AT 500 HT 410 HT 400



## PM

Colour: Frame RAL9005 Sash: SD07 Art-Stone Handle: KGS05 Glass: Satinato white Order no: PO0007



## PA

Colour: Frame RAL9005 Sash: HGS01 black Glass: Satinato white Order no: P0001





## PS

Colour: HM817 Handle: GSI03 black Motif glass: MP43FE Order no: P0012





Colour: HF113 Handle: KGS03 Glass: Satinato white Order no: P0005





PP

Colour: HFM12 Handle: RGS05 Glass: Satinato white Order no: P0009

AT 540 AT 530 AT 520 AT 510 AT 500 HT 410 HT 400



## PN

Colour: Frame HM907 Sash: HM907, M916 Handle: GKV03 Glass: Satinato white Alunux glass frame Order no: P0008

AT 540 AT 530 AT 520 AT 500 HT 410 HT 400



## PQ

Colour: Frame HM721 Sash: HM721, HM907 Handle: SG18 Glass: Satinato white Order no: P0010





Colour: HM716 Handle: EGS01 Glass: Satinato white Order no: P0003





Colour: HM716 Handle: RGS02 Glass: Satinato white Order no: P0011

# SERIES.**D**

# DISCREET & ELEGANT

This beautifully designed range focuses on discreet, narrow glass windows and rectangular cut-outs, enhancing the overall appearance. Milled grooves and decorative trims add further individual touches.





#### DG

Colour: Frame RAL9005 Sash: HM704 Handle: SG17 Glass: Satinato white Alunox glass frame Decorative strip: Alunox 20mm Order no: D0004





#### DD

Colour: HM716 Handle: GOK60 Glass: Satinato white Decor: Alu trim Decorative strip: Alunox 20mm Order no: D0003

AT 540 AT 530 AT 520 AT 500 HT 410 HT 400



#### DP

Colour: RAL5010 Handle: GD25 Glass: Satinato white Order no: D0007



Black keyhole rosette available to match black door handle.



#### DH

Colour: Frame RAL9017 Sash: SD03 Art-Concrete Handle: KGS04 black Decor: Alu trim Glass: Satinato white Order no: D0005

AT 540 AT 530 AT 520 AT 500 HT 410 HT 400



#### DR

Colour: Frame RAL9005 Sash: SD10 Antique wood Handle: HGS03 black Decor: Alu trim Glass: Satinato white Order no: D0008

AT 540 AT 530 AT 520 AT 500 HT 410 HT 400



#### DM

Colour: Frame HFM12 Sash: HFM12, M916 Handle: HGS04 Glass: Satinato white Order no: D0006

AT 540 AT 530 AT 520 AT 500 HT 410 HT 400



#### DB

Colour: Frame HM721 Sash: SD05 Art-Corten Handle: KGS01 Glass: Satinato white Order no: D0002

AT 540 AT 530 AT 520 AT 510 AT 500 HT 410 HT 400



## SERIES.**G**

### CONCISE & CLEAR

With the third series in this range, the emphasis is very clearly on the glass elements. Depending on model and personal preference, milled grooves and decorative trims can be added.





#### GJ

Colour: Frame HF735 Sash: HF735, HF716 Handle: SG13 Glass: Satinato white Decorative strip: Alunox 80mm Order no: G0004





#### GA

Colour: HM716 Handle: HS42 Glass: Satinato white Order no: G0001

AT 540 AT 530 AT 520 AT 510 AT 500 HT 410 HT 400



#### GD

Colour: HFM05 Handle: KGS04 Glass: Satinato white Decorative strip: Alunox 80mm Order no: G0002

AT 540 AT 530 AT 520 AT 510 AT 500 HT 410 HT 400





Design your own entrance door with our clever Door Designer tool. Upload a picture of the front Of your house and create your bespoke door.





#### TRANSOM DESIGN

Colour: HM716 Handle: HS50 Glass: Satinato white Bars: 97mm Order no: X0002






#### **GEORGIAN BAR DESIGN**

Colour: HM722 Handle: HS30 Glass: Satinato white Bars: 60mm/40mm Order no: X0006

AT 500

# **ENTRANCE DOORS**



Material	Aluminium	Aluminium	Aluminium	
Design	Flush inside and outside	Square edge on inside and outside	Round edge on inside, square edge on outside	
Thermal insulation	U₀ up to 0.78	U₀ up to 0.75	U₀ up to 0.81	
Noise reduction in dB	up to 35	up to 34	up to 32	
Security	up to RC2	up to RC2	up to RC2	
Locking	Multi-point locking	Multi-point locking	Multi-point locking	
Construction Depth in mm	93	93	93	
Gasket	3	3	3	
Threshold	Thermally broken	Thermally broken	Thermally broken	
Insulation	3-chamber frame profile, insulating foam core	3-chamber frame profile, insulating foam core	3-chamber frame profile, insulating foam core	



Aluminium	Aluminium	Timber-Aluminium	Timber-Aluminium
Round edge on inside, square edge on outside	Round edge on inside and outside	Flush inside and outside	Square edge on inside and outside
U <sub>D</sub> up to 0.98	U₀ up to 0.91	U <sub>D</sub> up to 0.58	U <sub>D</sub> up to 0.73
up to 38	up to 40	up to 34	up to 34
up to RC2	up to RC3	up to RC2	up to RC2
Multi-point locking	Multi-point locking	Multi-point locking	Multi-point locking
93	93	121	85
3	3	3	3
Thermally broken	Thermally broken	Thermally broken	Thermally broken
3-chamber frame profile, insulating foam core	3-chamber frame profile, insulating foam core	Thermal foam insulation	Thermal foam insulation



## **DOOR HANDLES**

### **RECESSED HANDLES**

Both attached and flush possible. Only attached version possible with the AT500 and AT520.



SG16 Recessed handle, 430x100 Stainless steel AT500, AT520, AT530, AT540, HT400, HT410



SG13 Recessed handle, 220x125 Stainless steel AT500, AT520, AT530, AT540, HT400, HT410



Stainless steel, black AT500, AT520, AT530, AT540, HT400, HT410

LED lighting optional with AT530 and AT540

> SG18 Recessed handle, 110x1400 Stainless steel AT500, AT520, AT530, AT540, HT400, HT410

> LED lighting optionalwith AT530 and AT540

> > GSIV Integrated recessed handle

GSI40 406x59

GSI01 1000x59

GSI02 1200x59


GSI03 1400x59

GSIV Length variable


in the corresponding colour of the door sash, black AT500, AT520, AT530, AT540, HT400, HT410

LED lighting optional

### BAR HANDLES



### PUSH AND BRACKET HANDLES



Tubular U-handle 100x300 Stainless steel (PB31 = AluF1)AT500



(HS30 = ring Stainless steel matt) AT500, AT510, AT520, AT530, AT540, HT400, HT410



GKN201 Stainless steel AT500

### LEVER



GD25 Stainless steel, black AT500, AT510, AT520, AT530, AT540, HT400, HT410



PD12 Aluminium brushed AT510, AT520, AT530, AT540



GD10 Stainless steel AT500, AT510, AT520, AT530, AT540, HT400, HT410



SD10 Stainless steel, black AT510, AT520, AT530, AT540, HT400, HT410



GD15 Stainless steel, black AT500, AT510, AT520, AT530, AT540, HT400, HT410



SD15 Stainless steel (SD20 = Alu Natural, SD25 = Alu white) AT500, AT510, AT520, AT530



GD20 Stainless steel AT500, AT510, AT520, AT530, AT540, HT400, HT410



GD30 Stainless steel AT500, AT510, AT520, AT530, AT540, HT400, HT410



# COLOURS

### EXTERNAL AND INTERNAL COLOURS

#### STANDARD COLOURS\*

Please note that not every colour is available for every door, frame or door sash.

Due to printing an manufacturing technology, colour and surface deviations between illustration and original products may occur.

Your **Internorm partner** will be happy to show you original colour samples.

- \* Highly weather resistant, except M916 (facade quality).
- \*\* Intensive colour appearance, variation possible.
- \*\*\* For surface options HM (highly weather-resistant standard colour), HF (highly weather-resistant fine structure), HFM (highly weather-resistant fine structure metallic), a special highly weather-resistant powder coating is used.

	_			
M916	HM113	HM735	HM906	HM704
HM907	HM712	HM739	HM803	HM304
HM817	HM605	HM716	HM722	HM819
HM721	Note: HM605 and I	HM304		

also available as hirest colours.

#### HDS COLOURS\*\*

HDS01	HDS02	HDS03
HDS04	HDS05	HDS06
HDS07	HDS08	

#### hirest-COLOURS\*\*\*

HF916	HF113	HFM11	HFM12	HFM14
HF735	HFM01	HF704	HFM02	HF739
HF712	НҒМОЗ	HFM04	HFM05	HF716
HF819	HF817	HFM21	HFM22	

#### STAINLESS STEEL COLOURS EL01 EL02





The Internorm RAL colour range (facade quality) offers even more design options.

### EXTERNAL COLOURS

SD COLOURS


# SD03<br/>Art-ConcreteSD05<br/>Art-CortenSD06<br/>Art-SteelSD07<br/>Art-StoneSD08<br/>Art-BasaltSD09<br/>Art-CarraraSD10<br/>Antique Wood

### INTERNAL COLOURS

TIMBER STANDARD COLOURS

#### SPRUCE varnished






LARCH varnished



91

### YOUR FINGER IS THE KEY

No more tedious searching for keys, thanks to fingerprint scanners or keypads. At Internorm, these intelligent systems are attached to or integrated flush into the door sash or handle.



#### FINGERPRINT SCANNER

The integrated, new generation 'ekey-dLine' fingerprint scanner conveniently replaces conventional keys. The control unit is space-saving and securely housed in the door sash or handle. Keys, cards, or codes are no longer forgotten, lost or stolen.

**Simple.** You open the door with just your finger via the ekeybionyx App. There is no need for a technician – you are in control. The intelligent software learns with every use and recognises children's growing fingers or changes in user habits.

**Secure.** Your unique fingerprint is more secure than a key, which can be lost or stolen. Manipulation of the system from the outside and unauthorised use is made impossible.

**'Smart' entrance door.** The system can be integrated into your Smart Home system via Wifi and therefore offers countless features, including remote opening or push notifications when door is being opened. Even a quick 'Alexa, open the door' will activate it if you are tied up. The programming and management of the fingerprint scanner is via smartphone or tablet. The Bluetooth connection is secured by a 6-digit coupling code. Suitable for Apple and Android mobile phones or tablets.

#### KEYPAD

A more traditional option for securely entering your home is a keypad. The slim and smart ekey home integra keypad is installed directly into the door sash or in the wall next to the door. The system is compatible with all E-openers and motorised locks. A cable transports the encrypted opening signal to an electronic relay. The relay sends the opening impulse to the motor lock. The system cannot be manipulated from the outside.

The lock is opened by your individual four to ten-digit code. The touch-sensitive pad can even remember a pattern just like on a mobile phone.

Up to 99 codes can be programmed and each user will have their own access code. You can manage and limit the access of individuals to certain times or days, for example cleaners.

Additional security features, such as the Winkhaus high security cylinder, door restrictor, electric door opening/ETOE and chrome spy hole are available on request from your Internorm partner.



# SIDE ENTRANCE DOORS

Side entrance doors serve to close off unused, unheated rooms (e.g. garage, basement storage rooms). Current statistics show that intruders predominantly gain access to a house via side and back entrances. It is therefore all the more important to consider relevant security features – Internorm offers different security systems upon request.

Side entrance doors are available in timber-aluminium, aluminium and uPVC and offer a wide range of individual design options.

#### TIMBER-ALUMINIUM



HF 410

HF 410



#### ALUMINIUM



**AT 500** panel model Colour: HM704, handle: HS10 Order no.: X0008



**AT 500** Glass model Colour: Frame M916, handle: HS10 Glass: Satinato white Order no.: X0009



uPVC



**AT 500** Glass panel model Colour: HM716, handle: HS10 Glass: Satinato white Order no.: X0010



KF 410



AT 500 Glass panel model Colour: HM735, handle: HS10 Glass: Satinato white Order no.: X0011



KF 310



KF 310

# WARRANTIES

# OUR WARRANTIES ENSURE THAT YOU CAN ENJOY YOUR INTERNORM PRODUCTS FOR MANY YEARS TO COME.

As the leading European, internationally active, window brand with 91 years of experience, Internorm is focused on developing innovative, exceptionally high quality and reliable window and door solutions. That's our guarantee.

Warranty	Against condensation between the sealed panes of insulating glass, if the glass is not heavier than 80kg.
Warranty	<ul> <li>On weather resistance against unnatural change of colour and cracks in surfaces of: <ul> <li>white uPVC window and door profiles, except for mitre cracks.</li> <li>inside foil covered uPVC window and door profiles, except for mitre cracks.</li> <li>anodised (a form of metal coating) or powder coated aluminium window and door profiles.</li> </ul> </li> <li>Against condensation between the sealed panes of insulating glass.</li> <li>On the glue connection of glued Georgian/feature bars.</li> <li>On the function of the material compound timber, thermal foam and aluminium profiles in timber aluminium composite products when adhering to the Internorm fitting and maintenance guidelines.</li> <li>On the function of the glued connection and sealing of the insulating glass panes with window profiles in timber aluminium composite products when adhering to the Internorm fitting and maintenance guidelines.</li> <li>Where goods are supplied with marine grade aluminium finish.</li> </ul>
Warranty	<ul> <li>For PVD coated entrance door handles against corrosion, if no mechanical damage is apparent.</li> <li>On weather resistance against unnatural colour changes or cracks in door filling surfaces.</li> </ul>
Warranty YEAR	<ul> <li>On weather resistance against unnatural change of colour and cracks in surfaces of anodised or powder coated aluminium roller shutters, blinds and window shutter profiles.</li> <li>On the function of window and door hardware when the Internorm fitting and maintenance guidelines have been followed.</li> <li>On weather resistance against unnatural change of colour and cracks in surfaces of uPVC roller shutter profiles.</li> </ul>
Product Availability Warranty	Internorm guarantees that our Goods manufactured from 1999 onwards are capable of being repaired by our specialists in such a way that their full functionality is guaranteed to subsist or be retained over a time period of 30 years. However, this is subject to the construction (i.e. frames and sashes) remaining undamaged and subject to the customer paying our costs of repair, where applicable. The 30-year period begins with the Internorm production date, confirmation of which will be provided on request. The services or materials, labour time etc., necessary to retain functionality will be charged at respective current rates.

#### WARRANTIES/EXTRACT:

The full version of our warranty information, warranty requirements and how to make a warranty claim, can be found in the Internorm Maintenance, Care and Warranties Manual. This Manual is delivered together with your Internorm products. It is additionally available as a PDF from the Download section of our website, and available from every Internorm distribution partner.

### NATIONAL AND INTERNATIONAL CERTIFICATIONS CONFIRM THE HIGH QUALITY OF OUR PRODUCTS.

Internorm's wealth of experience and focus on innovative technical solutions ensure that you receive the best product and service. High-tech production facilities and the strictest quality controls ensure that the our product quality sets industry standards. Prestigious awards and certifications from leading European test institutes confirm this.



Austrian State Emblem



Austrian Quality Label



Institute for Window Technology Rosenheim



MINERGIE

Minergie® Certificate

Fenster



RAL Quality Seals



DFFC

Förderung

nachhaltiger Waldwirtschaft

www.nefc.a

Certificate for products from

sustainable forestry



Technical University Graz



KlimaHaus Certificate



EnergieGenie 2016 (HF 410)





Climate Association Town Traun



EnergieGenie 2020 (KF 520)



ENERGY GLOBE Energy Globe

(Project Schiestlhaus)



Austrian Society for

Environment Simulation

VinylPlus Certificate





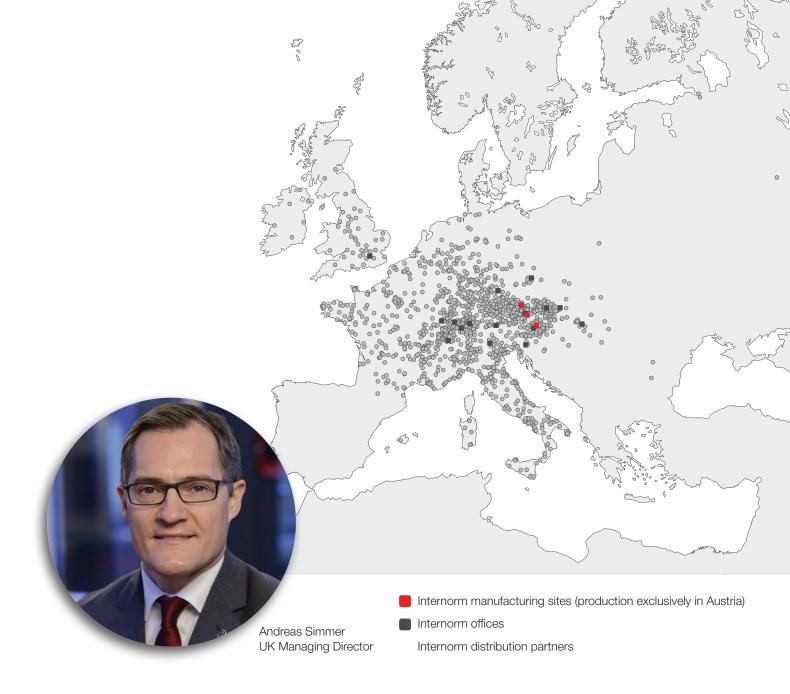


IMPRINT

Publisher: Internorm International GmbH, Ganglgutstraße 131, A-4050 Traun Photos: Studio Hoflehner, A-4600 Wels | studio46, A-4863 Seewalchen am Attersee | Isa Stein, Studio für Kunst und Architektur, A-4020 Linz | Bernhard Hörtnagl, A-6020 Innsbruck | Internorm International GmbH, A-4050 Traun Design and Litho: Internorm International GmbH, A-4050 Traun Print: Hague Group, Leicester, LE19 4SD, UK

Subject to technical changes, layout and printing errors. Internorm International GmbH is an ARA licence partner: Our licence number is 4477.

# HOME IS NOT A PLACE, IT'S a fooling.



### AN ESTABLISHED INTERNATIONAL FAMILY BUSINESS

### EUROPE'S NO. 1 WINDOW BRAND

### Thank you for your interest in Internorm products. Internorm has been a family business for 91 years, having developed from a one-man blacksmith's shop to the largest internationally active window brand.

During this time we have manufactured over 27 million window and door units, all 100% made in our production facilities in Traun, Sarleinsbach and Lannach in Austria. From the creation of the uPVC window and the production of the timber-aluminium window to today's high-tech and ultra-modern design innovations, our family company has been setting standards across Europe. We are pioneers in our field and continue to further develop technology and innovative ideas.

Our 1974-strong European work force are specialists, who thrive on attention to detail and act with passion and integrity. Together with more than 1300 distribution partners in 21 countries we guarantee product quality and the highest levels of service.

## Internorm

#### Showroom - by appointment only

Unit 24, Dearne Lane Manvers Rotherham South Yorkshire S63 5DE



www.ecotecwindows.com